Technical sheet

MLT 630-105 V Telehandlers





Capacities	Metric	Imperial
Max. capacity	3000 kg	6614 lbs
Max. lifting height	6.10 m	20 ft
Max. outreach	3.34 m	10 ft 11 in
Reach at max. height	0.90 m	2 ft 11 in
Weight and dimensions		
Unladen weight (with forks)	6920 kg	15255 lbs
m4 - Ground clearance	0.39 m	15 in
l2 - Overall length to carriage (with hitch)	4.78 m	15 ft 8 in
y - Wheelbase	2.69 m	8 ft 9 in
b4 - Overall width of cab	0.95 m	3 ft 1 in
b1 - Overall width	2.13 m	6 ft 11 in
h17 - Overall height	2.37 m	7 ft 9 in
a4 - Crowd angle	13 °	13 °
a5 - Dump angle	133 °	133 °
Wa1 - External turning radius (over tyres)	3.68 m	12 ft
Standard tyres	405/70 R24 152A8 A580 - Alliance	405/70 R24 152A8 A580 - Alliance
Performances		
Lifting	6.50 s	6.50 s
Lowering	5 s	5 s
Extension	5.40 s	5.40 s
Retraction	3 s	3 s
Crowd	3.40 s	3.40 s
Dump	2.70 s	2.70 s
Engine		
Brand	Deutz	Deutz
Environmental norm	Stage IV / Tier 4 Final	Stage IV / Tier 4 Final
Model	TCD 3.6 I	TCD 3.6 l
Number of cylinders - Cubic capacity	4 - 3621 cm³	4 - 221 in ³
Power	101 hp / 74.40 kW	101 hp / 74.40 kW
Max. torque	410 Nm at 1600 rpm	302 ft.lbs at 1600 rpm
Laden drawbar pull	6540 daN	14702 lbf
Reversible fan	Standard	Standard
Cooling system	3 radiators (water + intercooler	3 radiators (water + intercooler + hydraulic oil)
	+ hỳdraulic oil)	+ hydraulic oil)
Transmission		
Type	M-Varioshift	M-Varioshift
Number of gears (forward/reverse)	2/2	2/2
Max. travel speed (may vary according to applicable regulations)	40 km/h	25 mph
Differential lock	Limited slip differential on front axle	Limited slip differential on front axle
Parking brake	Manual parking brake	Manual parking brake
Service brake	Hydraulic oil immersed multi- disc braking on front axle	Hydraulic oil immersed multi- disc braking on front axle
Hydraulics		
Hydraulic pump type	Gear pump	Gear pump
Hydraulic flow - Pressure	104 l/min - 250 bar	27.47 gpm - 3625.94 psi
Tank capacities		
Hydraulic oil	94	25 US gal.
Fuel	78	21 US gal.
Diesel Exhaust Fluid (AdBlue® type)	13	3.50 US gal.

Noise & vibration		
Noise at driving position (LpA) tested following NF EN 12053 norm	74 dB(A)	74 dB(A)
Environmental noise LwA	105 dB(A)	105 dB(A)
Vibration to whole hand / arm	<2.5 m/s ²	<8.2 ft/s ²
Miscellaneous		
Safety	Tractor homologation EN 15000 Norm Cab ROPS - FOPS Level 2	Tractor homologation EN 15000 Norm Cab ROPS - FOPS Level 2

Tyre options

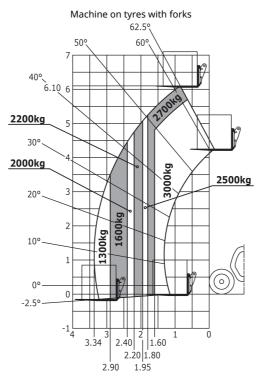
Optional tires	Overall machine height	Overall machine width
Michelin - 400/70 R20 149A8 XMCL	2.26 m	2.06 m
Alliance - 400/70 R20 149A8 A580	2.26 m	2.06 m
Alliance - 460/70 R24 159A8 A580	2.37 m	2.16 m
Trelleborg - 460/70 R24 159A8 TH400	2.37 m	2.16 m
Michelin - 460/70 R24 159A8 XMCL	2.37 m	2.16 m
Michelin - 400/70 R20 149A8 Bibload	2.26 m	2.06 m
Michelin - 460/70 R24 159A8 Bibload	2.37 m	2.16 m
Nokian - 460/65 R24 159A8 Tri Steel	2.32 m	2.15 m

Options / Finishing

		d / O . Optional / Not av	
	Classic	Premium	Elite
General			
Self cleaning air prefilter	S	S	S
Auto reversing fan	S	S	S
Boom suspension "Active CRC"	0	0	S
Hand throttle	0	0	S
Automatic wheel alignment	0	0	S
Additional fuel tank (42 l)	0	S	S
Manual rotating towing hitch on counterweight	S	S	S
Automatic rotating towing hitch on counterweight	0	0	0
Ladder hitch with choice of hooks	0	0	0
Hydraulic pick-up hitch - low position	0	0	0
Comfort			
Mechanical cloth seat (GRAMMER)	S	-	-
Air suspension cloth seat (GRAMMER)	0	S	-
Low frequency air suspension cloth seat (GRAMMER)	0	0	S
Tuner car radio (50 W)	S	-	-
Bluetooth car radio with integrated microphone (100 W)	0	S	-
Bluetooth car radio with extra microphone (100 W)	0	0	S
Manual air conditioning	0	S	-
Air conditioning with automatic adjustment	0	0	S
"Harmony" display	S	S	-
"Vision" display	0	0	S
Hydraulic			
Easy Connect System (ECS)	S	S	S
Continuous flow hydraulics	0	0	S
Attachment hydraulic locking	0	0	0
Return pipe to hydraulic oil tank	0	0	0
1 pair of pre-fitted Double Action rear hydraulic couplers	0	0	0
Electrovalve for 2 hydraulic functions (on boom head)	0	0	0
Hydraulic trailer brake	S	S	S
Electricity / Safety			
Audio warning on reverse movements	0	0	0
Front and rear work lights (x4: 2 front + 2 rear)	S		
Front and rear LED work lights (x4 : 2 front + 2 rear)	0	S	S
Extra front wiper	0	S	S
Electric mirror with de-icing	0	0	S
LED + (4 extra work lights)	0	0	0
LED + (4 extra work lights) LED work lights on boom head	0	0 0	0

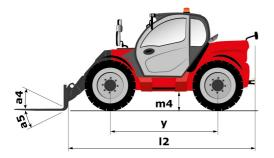
S : Standard / O : Optional / - : Not available

Load chart

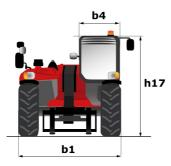



Rough terrain load chart (EN 1459 B)

Dimensional drawing











Siège Social 430 rue de l'Aubinière - 44150 Ancenis Cedex - France Tel: +33(0)2 40 09 10 11 - Fax: +33 (0)2 40 09 10 97 www.manitou.com



This brochure describes versions and configuration options for Manitou products which may be fitted with different equipment. The equipment described in this brochure may be standard, optional or not available depending on version. Manitou reserves the right to change the specifications shown and described at any time and without prior warning. The manufacturer is not liable for the specifications given. For more information, contact your Manitou dealer. Non-contractual document. Product descriptions may differ from actual products. List of specifications is not comprehensive. The logos and visual identity of the company are the property of Manitou and may not be used without authorisation. All rights reserved. The photos and diagrams contained in thisbrochure are provided for information only. MANITOU BF SA - Limited company with board of directors - Share capital: 39,547,824 euros - 857 802 508 RCS Nantes