CX22D



MINI PELLES



Engine D1105
Engine power 15.4 kW - 20.9 hp
Operating weight with canopy 2090 kg
Operating weight with cab 2190 kg

1

SPECIFICATIONS

CX22D

ENGINE

Type	_KUBOTA D1105 - STAGE 5
Max. Power (2.400 rpm) (kW / hp)	15.4 - 20.9
Displacement (cm³)	1105
Number of cylinders (n°)	3
Cooling	Liquid
Consumption (I/h)	3
Alternator (V)	12 (40 A)
Battery V (Ah)	12 (62)

HYDRAULIC SYSTEM

Circuit Type	Load Sensing closed center system with "Flow Sharing" control valve
Pump type	_ 1 LS variable pump + 1 gear pump
Pump displacement (cm ³)	25 + 4.95
Pump capacity (I/min)	52 + 10.3
Max. circuit calibration pre	essure (bar) 240
Auxiliary system (max pres	ssure):
AUX 1 single or double eff	ect
with priority (I/min)	50 - 200 bar
AUX 2 - optional (I/min)	13/8 - 220 bar
AUX 3 - optional (I/min)	50 - 220 bar

SLEWING & TRAVEL SPEED

Travelling speed (km/h)	1 st : 0 ÷ 2.	$6/2^{nd}:0 \div 4.0$
Slew speed (rpm)			10.5

CONTROLS

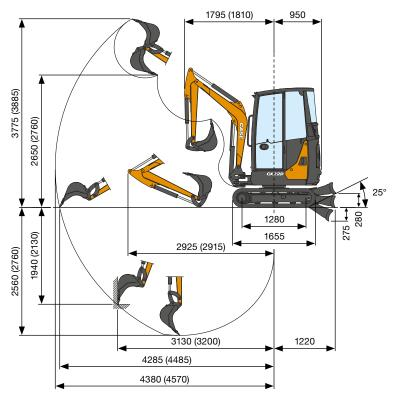
Boom, dipper stick	,	
bucket and turret sv	wing	2 pilot joysticks
Track movements _		2 pilot levers
Dozer blade		pilot lever
Priority auxiliary sys	stem with holding	function
AUX 1 (single or do	uble effect)	electroproportional
		switch on right joystick
Boom swing	_ electroproportion	onal switch on left joystick

OPERATING WEIGHT

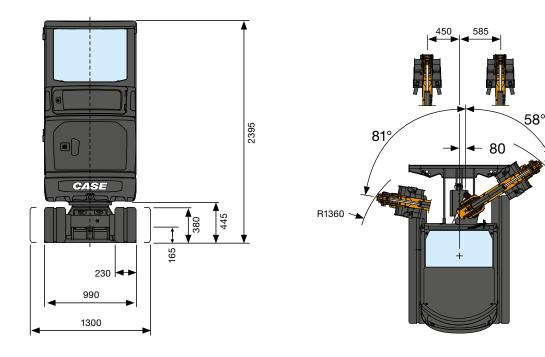
Operating weight with canopy* ISO 6016 (kg)	2090
Operating weight with cabin* ISO 6016 (kg)	2190
* with rubber tracks	

CIRCUIT AND COMPONENT CAPACITIES

Fuel tank (I)	20
Hydraulic oil tank (I)	16
Hydraulic circuit capacity (I)	25
Cooling system capacity (I)	_ 4
Engine oil (I)	4.4



PERFORMANCE DATA		Std. Arm 1250 mm	Opt. Arm 1450 mm
Max. digging depth	mm	2560	2760
Max. dumping height	mm	2650	2760
Bucket breaking force	daN	16	00
Arm breaking force ISO 6015	daN	10	00
Traction force	daN	22	00
Ground bearing pressure with rubber tracks and canopy (with cabin)	kg/cm ²	0.34	(0.35)
Max. slope		60%	- 30°



GENERAL DIMENSIONS		
Maximum width	mm	990 - 1300
Total height	mm	2395
Tracks width	mm	230
Rear rotation radius	mm	950
Digging arm length standard (optional)	mm	1250 (1450)
Rollers number (for each side)	n°	3

LIFTING CAPACITY

CX22D

Opening arm from the rotation's center (m) Lifting capacity (kg) at 1.0 m height

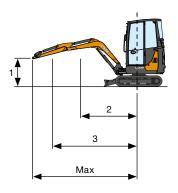
LIFTING CAPACITY	2	3	Max
Frontal and lowered dozer blade	760*	480*	420*
Frontal and lifted dozer blade	760*	410	290
Lateral, open undercarriage	700	350	260

^{*} Indicates the hydraulic load limit.

The lifting capacity is based on the ISO 10567 and it does not exceed more than the 75% of static tipping load or more than the 87% of the hydraulic lifting capacity of the machine.

Standard dipper stick L = 1250 mm (Optional dipper stick L = 1450 mm)

R1650



STANDARD EQUIPMENT

- + Tiltable Cab/Canopy (ROPS/TOPS FOPS Level 1)
- + Windshield washer
- + Rear-view mirrors (left, right)
- + Fabric seat with Mechanical suspension (cab)
- + Vynil seat with Mechanical suspension (canopy)
- + Standard arm
- Boom Lift cylinder and dozer blade cylinder protection
- + Standard counterweight

- Air Filter with drain valve and anti-clogging indicator
- + Servo-assisted hydraulic joysticks with Electro-Hydraulic proportional controls
- + Electro-Hydraulic proportional Swing control
- + 1st Auxiliary (AUX1) circuit with Electro-Hydraulic proportional control
- + AUX1 circuit maximum flow mechanical setting
- Mechanical diverter between Single effect and Double effect AUX1
- 2 speed travel with Automatic Shift Down (from 2nd to 1st gear if more traction is required) and Shift-up

- + Rubber tracks
- + Standard Dozer Blade
- + Extendable undercarriage
- + Operator manual
- Ignition key, which opens every machine lock
- Standard LED working lights (boom)
- + Battery disconnect switch
- + Variable Volume Pump
- + Standard Hydraulic oil and Lubricants

OPTIONAL EQUIPMENT

- + Air conditioning and Heating
- + DAB Radio, Bluetooth, USB, Memory card SD/SDHC, Aux-in (cab only)
- + Anti-Theft
- + Travel alarm
- + Long arm
- + AUX1 circuit maximum flow setting with potentiometer
- + 2nd Auxiliary (AUX2) circuit with Electro-Hydraulic proportional control and flow diverter from boom swing
- Grapple provision (AUX3 with flow diverter from bucket cylinder)
- + Direct Drainage to tank
- + Block valves on dozer blade cylinder
- + Object handling kit (block valves on boom and arm, lifting hook and load chart)
- + Dozer Float
- Extra LED working lights (cabfront and cab-rear)
- + Rotating beacon

- + Case Sitewatch
- + Bio Hydraulic oil and Lubricants
- + High Flow provision (i.e. for Mulcher)
- Hydraulic quick coupler provision (Single or Double Effect)
- + Mechanical and Hydraulic quick couplers
- + Buckets

CASE AFTERMARKET SOLUTIONS

- + Superior Protection grid (FOPS Level 2)
- + Front Protection grid (Level 2)
- + Arm cylinder and bucket cylinder protection
- + Pattern change ISO-SAE
- + Vast variety of attachments
- + Full range of Mechanical and Hydraulic quick couplers
- + Full range of Buckets

CNH Industrial

Deutschland GmbH Case Baumaschinen Benzstr. 1-3 - D-74076 Heilbronn DEUTSCHLAND

CNH Industrial

Maquinaria Spain, S.A. Avenida Aragón 402 28022 Madrid - ESPAÑA

CNH Industrial France, S.A.

16-18 Rue des Rochettes 91150 Morigny-Champigny FRANCE

CNH Industrial Italia Spa

via Plava, 80 10135 Torino ITALIA

CASE Construction Equipment

Cranes Farm Rd Basildon - SS14 3AD UNITED KINGDOM

NOTE: Standard and optional fittings can vary according to the demands and specific regulations of each country. The illustrations may include optional rather than standard fittings - consult your Case dealer. Furthermore, CNH Industrial reserves the right to modify machine specifications without incurring any obligation relating to such changes.

Conforms to directive 2006/42/EC



The call is free from a land line. Check in advance with your Mobile Operator if you will be charged. Toll free number not available from all calling areas. Form No. 20242GB - MediaCross Firenze - 04/22