CX25D



MINI EXCAVATORS



Engine 3TNV76
Engine power 15.5 kW - 21.1 hp
Operating weight with canopy 2410 kg
Operating weight with cab 2540 kg

1

SPECIFICATIONS

CX25D

ENGINE

Type	YANMAR 3TNV76 - STAGE 5
Max. Power (2200 rpm) (kW / hp)	15.5 - 21.1
Displacement (cm³)	1116
Number of cylinders (n°)	3
Cooling	Liquid
Consumption (I/h)	3
Alternator (V)	12 (40 A)
Battery V (Ah)	12 (65)

HYDRAULIC SYSTEM

Pump type	variable flow
Pump displacement (cm³)	25
Pump capacity (I/min)	52
Max. circuit calibration pressure (bar)	240
Auxiliary system (max pressure):	
AUX 1 single or double effect (I/min)	45 - 210 bar
AUX 2 - optional (I/min)	18 - 200 bar
AUX 3 - optional (I/min)	46 - 210 bar

SLEWING & TRAVEL SPEED

Travelling speed

(AUTO TWO SPEED) (km/h) ______1st : $0 \div 2.6 / 2^{nd} : 0 \div 4.3$ Slew speed (rpm) ______11

CONTROLS

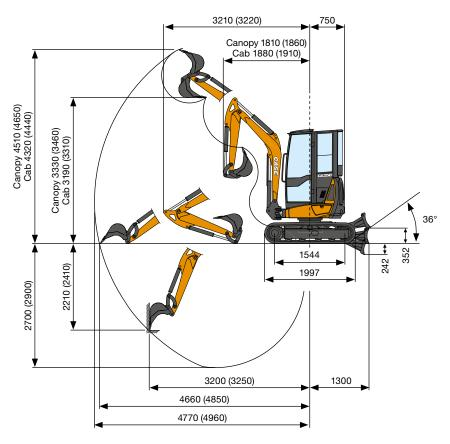
Boom, dipper stick,		
bucket and turret sv	ving	2 pilot joysticks
Track movements (in	ncluded counter	r rotation) 2 pilot levers
Dozer blade		pilot lever
Auxiliary system wit	h latch	
AUX 1 (single or dou	uble effect)	electroproportional
		switch on right joystick
Boom swing	electroproportion	ional switch on left joystick

OPERATING WEIGHT

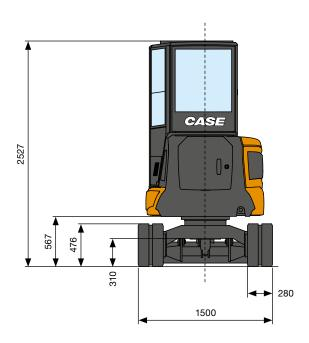
Operating weight with canopy* (kg)	2410
Operating weight with cab* (kg)	2540
*with rubber tracks	

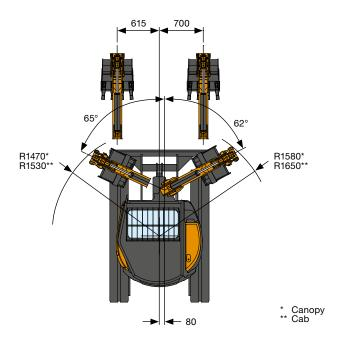
CIRCUIT AND COMPONENT CAPACITIES

Fuel tank (I)	26
Hydraulic oil tank (I)	29
Hydraulic circuit capacity (I)	40
Cooling system capacity (I)	5
Engine oil (I)	2.8



PERFORMANCE DATA		Std. Arm 1350 mm	Opt. Arm 1550 mm
Max. digging depth	mm	2700	2900
Max. dumping height with canopy (with cab)	mm	3330 (3190)	3460 (3310)
Bucket breaking force	daN	22	00
Arm breaking force ISO 6015	daN	14	50
Traction force	daN	22	00
Ground bearing pressure with rubber tracks and canopy (with cab)	kg/cm ²	0.28	(0.29)
Max. slope		60%	- 30°





GENERAL DIMENSIONS		
Maximum width	mm	1500
Total height	mm	2527
Tracks width	mm	280
Rear rotation radius	mm	750
Digging arm length standard (optional)	mm	1350 (1550)
Rollers number (for each side)	n°	4/1

LIFTING CAPACITY

CX25D

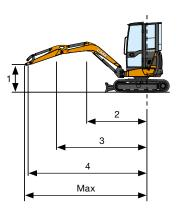
Opening arm from the rotation's center (m) Lifting capacity (kg) at 1.0 m height

LIFTING CAPACITY	2	3	4	Max
Frontal and lowered dozer blade	1040*	550*	420*	410*
Frontal and lifted dozer blade	750	420	260	240
Lateral, open undercarriage	790	440	280	270

^{*} Indicates the hydraulic load limit.

The lifting capacity is based on the ISO 10567 and it does not exceed more than the 75% of static tipping load or more than the 87% of the hydraulic lifting capacity of the machine.

Standard dipper stick L = 1350 mm (Optional dipper stick L = 1550 mm)



STANDARD EQUIPMENT

- Tiltable Cab/Canopy (ROP/ TOPS - FOPS Level 1)
- + Windshield washer
- + Rear-view mirrors (left, right)
- + Fabric seat with Mechanical suspension (cab)
- + Vynil seat with Mechanical suspension (canopy)
- + Standard arm
- Boom Lift cylinder and dozer blade cylinder protection
- + Standard counterweight

- + Air Filter with drain valve and anti-clogging indicator
- + Servo-assisted hydraulic joysticks with Electro-Hydraulic proportional controls
- + Electro-Hydraulic proportional Swing control
- + 1st Auxiliary (AUX1) circuit with Electro-Hydraulic proportional control
- + AUX1 circuit maximum flow mechanical setting
- Mechanical diverter between Single effect and Double effect AUX1
- 2 speed travel with Automatic Shift Down (from 2nd to 1st gear if more traction is required) and Shift-up

- + Rubber tracks
- + Standard Dozer Blade
- Operator manual
- + Ignition key, which opens every machine lock
- + Standard LED working lights (boom)
- + Battery disconnect switch
- + Variable Volume Pump
- + Standard Hydraulic oil and Lubricants

OPTIONAL EQUIPMENT

- + DAB Radio, Bluetooth, USB, Memory card SD/SDHC, Aux-in (cab only)
- + Anti-Theft
- + Travel alarm
- + Long arm
- + Additional counterweight
- 2nd Auxiliary (AUX2) circuit with Electro-Hydraulic proportional control and flow diverter from boom swing
- Grapple provision (AUX3 with flow diverter from bucket cylinder)
- + Direct Drainage to tank
- + Block valves on dozer blade cylinder
- + Object handling kit (block valves on boom and arm, lifting hook and load chart)
- Dozer Float
- + Extra LED working lights (cab-front and cab-rear)

- + Rotating beacon
- + Case Sitewatch
- + Bio Hydraulic oil and Lubricants
- + Automatic Centralized Lubrication
- + High Flow provision (i.e. for Mulcher)
- + Hydraulic quick coupler provision (Single or Double Effect)
- + Mechanical and Hydraulic quick couplers
- + Buckets

CASE AFTERMARKET SOLUTIONS

- + Superior Protection grid (FOPS Level 2)
- + Front Protection grid (Level 2)
- + Arm cylinder and bucket cylinder protection
- + Pattern change ISO-SAE
- + Vast variety of attachments
- + Full range of Mechanical and Hydraulic quick couplers
- + Full range of Buckets

CNH Industrial

Deutschland GmbH Case Baumaschinen Benzstr. 1-3 - D-74076 Heilbronn DEUTSCHLAND

CNH Industrial

Maquinaria Spain, S.A. Avenida Aragón 402 28022 Madrid - ESPAÑA

CNH Industrial France, S.A.

16-18 Rue des Rochettes 91150 Morigny-Champigny FRANCE

CNH Industrial Italia Spa

via Plava, 80 10135 Torino ITALIA

CASE Construction Equipment

Cranes Farm Rd Basildon - SS14 3AD UNITED KINGDOM

NOTE: Standard and optional fittings can vary according to the demands and specific regulations of each country. The illustrations may include optional rather than standard fittings - consult your Case dealer. Furthermore, CNH Industrial reserves the right to modify machine specifications without incurring any obligation relating to such changes.

Conforms to directive 2006/42/EC



The call is free from a land line. Check in advance with your Mobile Operator if you will be charged. Toll free number not available from all calling areas. Form No. 20243GB - MediaCross Firenze - 04/22