
CX58D



MINI EXCAVATORS



Engine power 45.0 kW - 61.2 hp
Operating weight 5400 kg

1

SPECIFICATIONS

CX58D

ENGINE

Type	KUBOTA V2607-CR-T - STAGE 5
Max. Power (2300 rpm) (kW /	hp) 45.0 - 61.2
Displacement (cm³)	2615
Number of cylinders (n°)	4
Cooling	Liquid
Consumption (I/h)	7.6
Alternator (V)	12 (60 A)
Battery V (Ah)	12 (95)

HYDRAULIC SYSTEM

HIDRAULIC SISIEM	
Circuit Type	Load Sensing closed center system
	with "Flow Sharing" control valve
Pump type	1 LS hydraulic variable pump
v	vith electronic control + 1 gear pump
Pump displacement (cm ³)) 65 + 14.5
Pump capacity (I/min)	129 + 28.8
Max. circuit calibration pr	ressure (bar) 280
Auxiliary system (max pre	essure):
AUX 1 single or double ef	fect
with priority (I/min)	80 - 200 bar
AUX 2 double effect (option	onal) (I/min)60/40 - 280 bar
AUX 3 (optional) (I/min)	37 - 280 bar

SLEWING & TRAVEL SPEED

Travelling speed	
(AUTO TWO SPEED) (km/h)	$_{}$ 1 st : 0 ÷ 2.5 / 2 nd : 0 ÷ 4.5
Slew speed (rpm)	11

CONTROLS Poom dippor

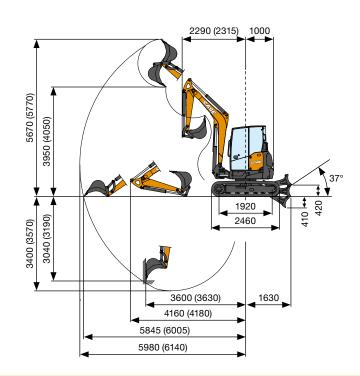
Boom, dipper stick,	
bucket and turret swing	_2 pilot joysticks
Track movements (included counter rotation)	2 pilot levers
Dozer blade	pilot lever
Priority auxiliary system with holding function	
AUX 1 (single or double effect) ele	ctroproportional
switch	on right joystick
Boom swing electroproportional switch	h on left joystick

Operating weight with o

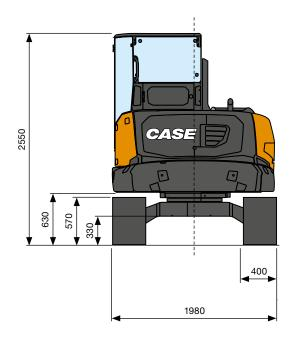
Operating weight with cab	
(with rubber tracks) (kg)	5400

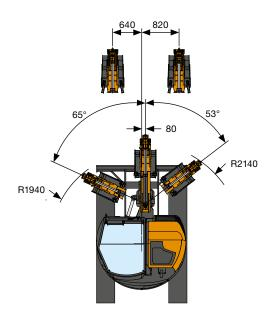
CIRCUIT AND COMPONENT CAPACITIES

Fuel tank (I)	85
Hydraulic oil tank (l)	60
Hydraulic circuit capacity (l)	80
Cooling system capacity (I)	12
Engine oil (I)	10.2



PERFORMANCE DATA		Std. Arm 1500 mm	Opt. Arm 1650 mm
Max. digging depth	mm	3400	3570
Max. dumping height	mm	3950	4050
Bucket breaking force	daN	530	00
Arm breaking force ISO 6015	daN	280	00
Traction force	daN	550	00
Ground bearing pressure with rubber tracks	kg/cm ²	0.3	1
Max. slope		60% -	· 30°





GENERAL DIMENSIONS		
Maximum width	mm	1980
Total height	mm	2550
Tracks width	mm	400
Rear rotation radius	mm	1000
Digging arm length standard (optional)	mm	1500 (1650)
Rollers number (for each side)	n°	5/1

LIFTING CAPACITY

CX58D

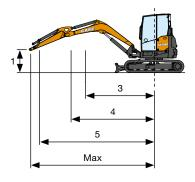
Opening arm from the rotation's center (m) Lifting capacity (kg) at 1.0 m height

LIFTING CAPACITY	3	4	5	Max
Frontal and lowered dozer blade	2740*	1820*	1430*	1390*
Frontal and lifted dozer blade	1490	980	700	680
Lateral, open undercarriage	1290	860	620	590

^{*} Indicates the hydraulic load limit.

The lifting capacity is based on the ISO 10567 and it does not exceed more than the 75% of static tipping load or more than the 87% of the hydraulic lifting capacity of the machine.

Standard dipper stick L = 1500 mm (Optional dipper stick L = 1650 mm)



STANDARD EQUIPMENT

- + Tiltable Cab (ROPS/TOPS FOPS Level 1)
- + Automatic Air Conditioning and Heating
- + Automatic Courtesy light
- + DAB Radio, Bluetooth, USB, Memory card SD/SDHC, Aux-in
- + Electric socket on the roof for Rotating Beacon
- + Windshield washer
- + Rear-view mirrors (left, right, rear)
- + Fabric seat with Premium Mechanical suspension
- + Standard arm
- Boom Lift cylinder and dozer blade cylinder protection
- + Standard counterweight

- + Air Filter with drain valve and electric anti-clogging indicator
- + Hydraulic Reversable Fun Drive with automatic functionality
- + Servo-assisted hydraulic joysticks with Electro-Hydraulic proportional controls
- + Electro-Hydraulic proportional Swing control
- + 1st Auxiliary (AUX1) circuit with Electro-Hydraulic proportional control
- + Digital cluster with AUX1, AUX2 flow settings
- + Block valves on swing cylinder
- + Electric diverter between Single effect and Double effect AUX1
- 2 speed travel with Automatic Shift Down (from 2nd to 1st gear if more traction is required) and Shift-up

- Electronic Proportional RPM control with Auto-Idle
- + Rubber tracks
- + Standard Dozer Blade
- + Operator manual
- Ignition key, which opens every machine lock
- Standard LED working lights (boom, right-front hood and cab-front)
- + Battery disconnect switch
- + Variable Volume Pump
- + Standard Hydraulic oil and Lubricants

OPTIONAL EQUIPMENT

- + Anti-Theft
- + Fabric seat with Pneumatic suspension
- + Fabric seat with Pneumatic suspension and Heating
- + Rear view camera
- + Travel alarm
- + Long arm
- + Additional counterweight Light
- + Additional counterweight Heavy
- + Electric fuel refill pump with auto-stop function

- + 2nd Auxiliary (AUX2) circuit with Electro-Hydraulic proportional control
- + Grapple provision (AUX3 with flow diverter from bucket cylinder)
- + Direct Drainage to tank
- + Block valves on dozer blade cylinder
- + Object handling kit (block valves on boom and arm, lifting hook and load chart)
- + Steel tracks
- + 6X1 (Angle/Tilt) Dozer Blade
- + Dozer Float

- + Extra LED working lights (cab-rear)
- + Rotating beacon
- + Case Sitewatch
- Bio Hvdraulic oil and Lubricants
- + Automatic Centralized Lubrication
- + High Flow provision (i.e. for Mulcher)
- + Hydraulic quick coupler provision (Single or Double Effect)
- + Mechanical and Hydraulic quick couplers
- Buckets

CASE AFTERMARKET SOLUTIONS

- + Superior Protection grid (FOPS Level 2)
- + Front Protection grid (Level 2)
- + Arm cylinder and bucket cylinder protection
- + Pattern change ISO-SAE

- + Rubber pads for steel tracks
- + Geogrip tracks
- Vast variety of attachments
- Full range of Mechanical and Hydraulic quick couplers
- + Full range of Buckets

CNH Industrial

Deutschland GmbH Case Baumaschinen Benzstr. 1-3 - D-74076 Heilbronn DEUTSCHLAND

CNH Industrial

Maquinaria Spain, S.A. Avenida Aragón 402 28022 Madrid - ESPAÑA

CNH Industrial France, S.A.

16-18 Rue des Rochettes 91150 Morigny-Champigny FRANCE

CNH Industrial Italia Spa

via Plava, 80 10135 Torino ITALIA

CASE Construction Equipment

Cranes Farm Rd Basildon - SS14 3AD UNITED KINGDOM

NOTE: Standard and optional fittings can vary according to the demands and specific regulations of each country. The illustrations may include optional rather than standard fittings - consult your Case dealer. Furthermore, CNH Industrial reserves the right to modify machine specifications without incurring any obligation relating to such changes.

Conforms to directive 2006/42/EC



The call is free from a land line. Check in advance with your Mobile Operator if you will be charged. Toll free number not available from all calling areas. Form No. 20250GB - MediaCross Firenze - 04/22