Technical sheet:

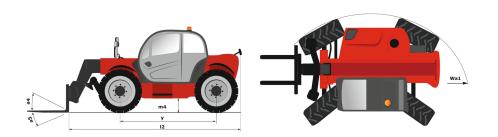
# **MT 1335**

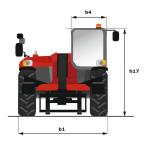




	MT 1335 - Created on April 15, 2022 at 12:15:29
Capacities	Metric
Max. capacity	3500 kg
Max. lifting height	12.55 m
Max. outreach	8.75 m
Breakout force with bucket	5803 daN
Weight and dimensions	Jour dain
	111
Overall length to carriage	I11 5.86 m
Overall width	b1 2.21 m
Overall height	h17 2.42 m
Wheelbase	y 2.88 m
Ground clearance	m4 0.41 m
Overall cab width	b4 0.88 m
Tilt-up angle	a4 12 °
Tilt-down angle	a5 114°
External turning radius (over tyres)	Wa1 3.65 m
Unladen weight (with forks)	9300 kg
Tyres type	Pneumatic
Standard tyres	Alliance 400/80 - 24 - 162A8
Forks length / width / section	I / e / s 1200 mm x 1040 mm / 45 mm
Performances	17 67 6
Lifting	10.20 s
Lowering	8.90 s
Extension	14.60 s
Retraction	10.40 s
Crowd	5 s
Dump	4 s
Engine	
Engine brand	Perkins
Engine norm	Stage IV
Engine model	854E-34TA
Number of cylinders / Capacity of cylinders	4 - 3400 cm³
I.C. Engine power rating - Power (kW)	100 Hp / 75 kW
Max. torque / Engine rotation	430 Nm @ 1400 rpm
Drawbar pull (Laden)	9800 daN
Transmission	
Transmission type	Torque Converter
Number of gears (forward / reverse)	4/4
Max. travel speed	24.90 km/h
Parking brake	Automatic parking brake
Service brake	Oil-immersed multi-discs braking on front & real
	Oil-initileised mara-discs braking oil from wheat
Hydraulics	
Hydraulic pump type	Gear pump
Hydraulic flow / Pressure	125 I/min / 270 Bar
Tank capacities	
Engine oil	7.50 I
Hydraulic oil	140 l
Fuel tank	120
DEF tank capacity	12
Noise and vibration	
Noise at driving position (LpA)	78 dB
Noise to environment (LwA)	103 dB
Vibration on hands/arms	< 2.50 m/s <sup>2</sup>
Miscellaneous	× 2.00 ill/3
	2.10
Steering wheels (front / rear)	2/2
Drive wheels (front / rear) Safety / Safety cab homologation	2 / 2 Standard EN 15000 / ROPS - FOPS cab (level

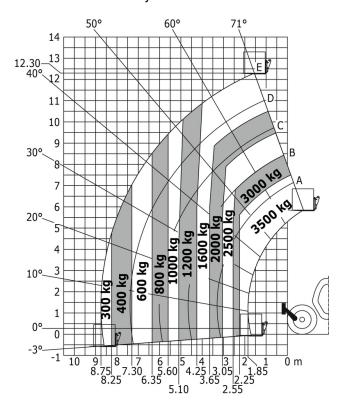
### MT 1335 - Dimensional drawing



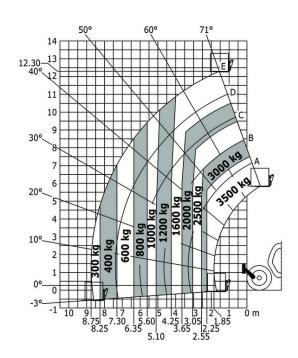


## MT 1335 - Load chart

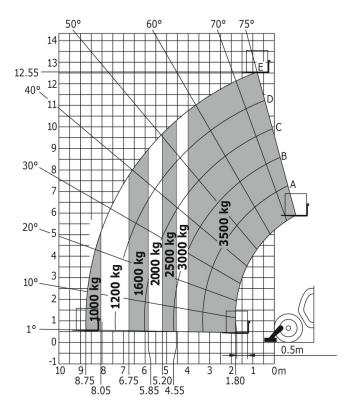
### Machine on tyres with forks Metric



### Machine on tyres with forks - with levelling Metric



#### Machine on stabilizers with forks Metric







Siège Social 430 rue de l'Aubinière - 44150 Ancenis Cedex - France Tel: +33(0)2 40 09 10 11 - Fax: +33 (0)2 40 09 10 97 www.manitou.com



This brochure describes versions and configuration options for Manitou products which may be fitted with different equipment. The equipment described in this brochure may be standard, optional or not available depending on version. Manitou reserves the right to change the specifications shown and described at any time and without prior warning. The manufacturer is not liable for the specifications given. For more information, contact your Manitou dealer. Non-contractual document. Product descriptions may differ from actual products. List of specifications is not comprehensive. The logos and visual identity of the company are the property of Manitou and may not be used without authorisation. All rights reserved. The photos and diagrams contained in thisbrochure are provided for information only.

MANITOU BF SA - Limited company with board of directors - Share capital: 39,668,399 euros - 857 802 508 RCS Nantes